
Apps for Education



Louise Duncan 2013



Personalise











Upload movie reviews to private Vimeo account and generate link code.



Use GorillaScan to create dynamic QR codes that can have their content changed with creating a new code to point to different URLs.



Students use i-nigma to read QR code and watch book review videos.



Suggested Workflow

Use Adobe Acrobat Pro on a Mac to create interactive pdf

These are linked into the multitouch books and stored online in a repository such as Box.



Use iBooks Author to create multi-touch interactive books which contain course work.



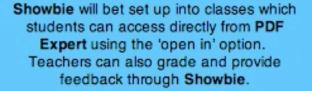
Students will access the course materials on iBooks (or through iTunes U).



Students will download pdf forms from the multi-touch book and open them in PDF Expert, where the forms can be filled in, saved

and sent to Showbie.

Multi-touch books created with iBooks Author will be loaded onto the iPads via Configurator. There is also the possibility of establishing an iTunes U course.









Students can have their own Evernote accounts to keep notes and take photos and store them in the cloud. Notebooks can be shared with the teacher.



Google Drive can be used to archive work and create collaborative documents.

Too Hot to Handle

| ☐ Kathy Schrock has loads of links and useful tips about making infograp. | hics. |
|---|-------|
| http://www.schrockguide.net/infographics-as-an-assessment.html | |

Use the chart and graphics tools in PowerPoint or Keynote to design visually appealing information.

☐ David McCandless thinks information is beautiful. Look at some of his work here. http://www.informationisbeautiful.net

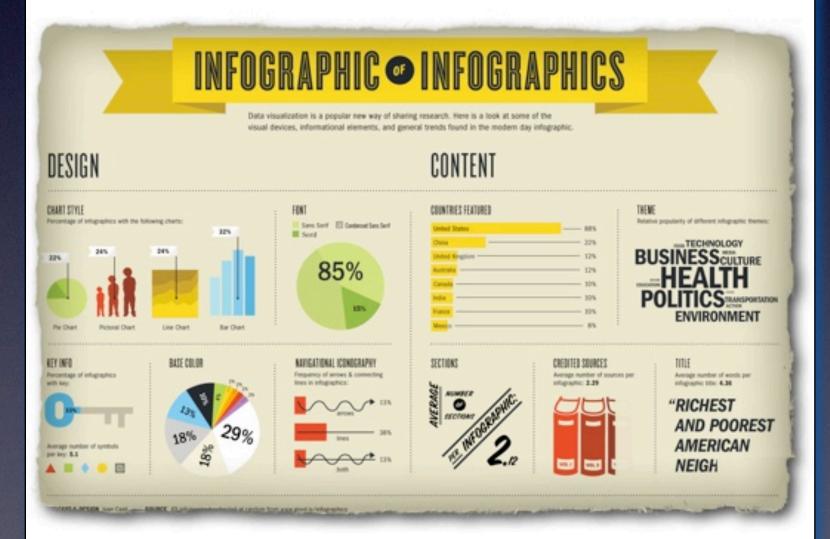
How to design your own infographics: http://www.queness.com/post/9942/how-to-design-your-own-infographics

Some iOS design apps you might like to try include **Pic Collage**, **Diptic** and **Visualize**.









Too Hot to Handle

edearning extension

Use an online gardening design tool to design your butterfly garden.

- http://www.smallblueprinter.com/garden/planner.html
- http://gardenpuzzle.com/projects/redesign/new
- http://www.yates.com.au/garden-club/virtual-garden
- http://www.plantify.co.uk/garden-design-tool/about
- or try an iOS app...
- Marshall's Garden Moodboard





Too Hot to Handle

10000

- ☐ Make your charts in Keynote http://www.apple.com/support/keynote/ chartstables/ or PowerPoint http://www.youtube.com/watch?v=2K3oy3lmVmA
- ☐ 'Many Eyes' makes some interesting charts from data: http://www-958.ibm.com/ software/analytics/manyeyes/page/create visualization.html
- ☐ Google charts: https://imagecharteditor.appspot.com and https://imagecharteditor.appspot.com (gallery of examples)
- ☐ David McCandless thinks information is beautiful. Look at some of his work here. http://www.informationisbeautiful.net
- Some iOS chart apps you might like to try include Grafio lite and Graph.





Use a Google Drive form to create your survey using a form and post the link online for other students to access.







Create







Create











ObaWorld Global Education

1. An educational platform in the cloud for collaboration, development, and learning. 2. A digital nation of global learners.

Get ObaWorld for your school! Join ObaWorld



Global Network

Connect your school with learners and educators across the globe & engage in learning beyond the classroom walls!



Take & Create Courses

Design, manage, and offer courses for students in your institution or worldwide!



Student E-Portfolios

Showcase student work to demonstrate learning, progress, reflection, and personal growth!



Powerful & Easy To Use

Integrate Web 2.0 mashups and tools into your classroom with just two clicks!



Project Based Learning

Share and exchange best

practise with peers and

professionals!

Support 21st century learning through content-driven collaboration and problem



Educational Resources



Designed For K12

A dynamic, online learning platform that values studentcentered learning, creativity, and the entrepreneurial spirit!



In The Cloud

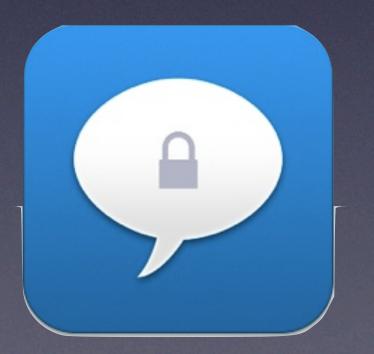
Reliable, efficient, and ready whenever you are. Access your work wherever, whenever!

Looking for a powerful and easy-to-use eLearning tool? ObaWorld offers a comprehensive set of features to better serve you, your students, and your school.















Write









ARBasketball



ARDinopark



AR Showcase



ARSoccer



AR Spaceship



Aurasma



Bugs Mayhem



Flashcards



Heart Cam



Layar

eButterflies



Butterflies!



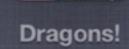
Kitty Cats!



AR Ghosts



Dinos Live!





Puppy Dogs!



ARART



Cartoonatic



Virtual Snow



Learning Flow

Computing











CoderDojo

#appsforgood

Where young people learn to create apps that change their world.







5618

Students

97

Schools

308

Experts



ransmedia



Inanimate Alice



See all stories from Season #1 >

Contextual







Learning Analytics







Cloud Computing

Mobile Learning

Learning Analytics

Open Content

3D Printing

Virtual and Remote Laboratories

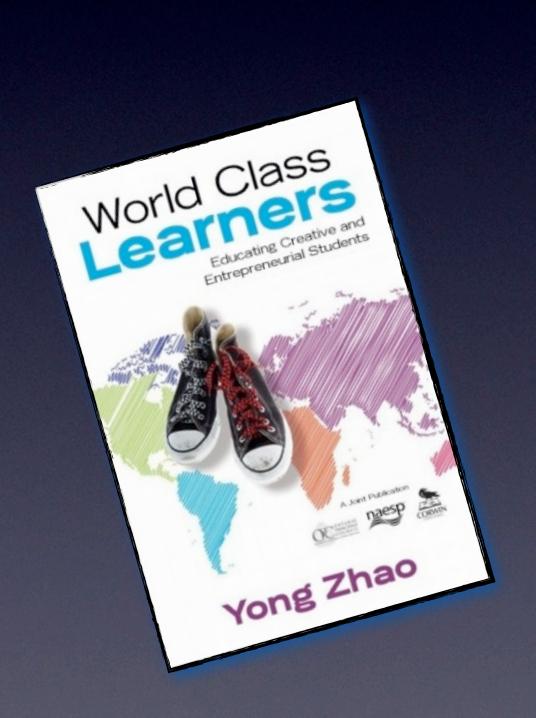
I year or less

2 to 3 years

4 to 5 years

Horizon Report

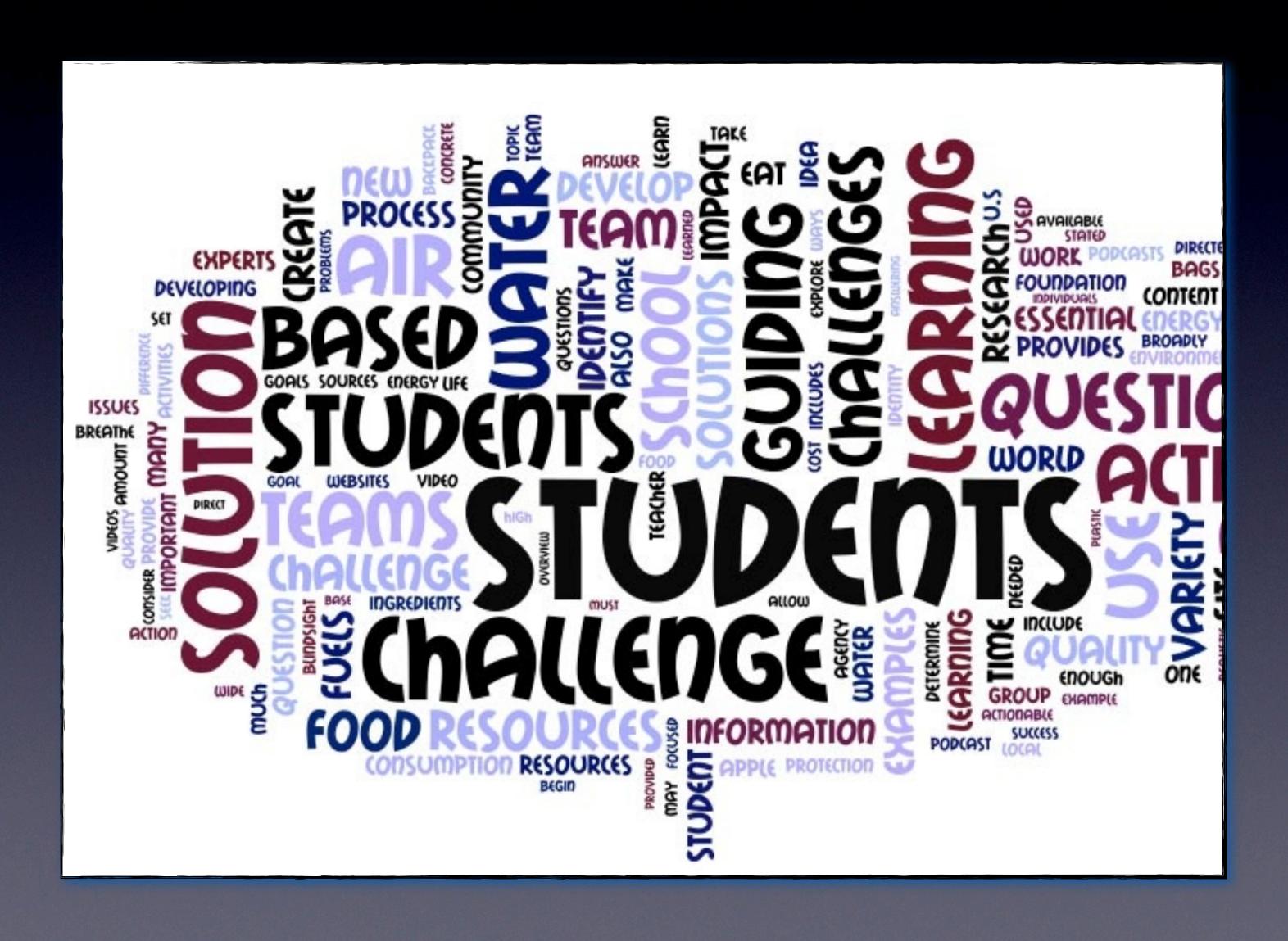
Entrepreneurship







Problem Based Learning



Redefinition

Tech allows for the creation of new tasks, previously inconceivable

Modification

Tech allows for significant task redesign

Augmentation

Tech acts as a direct tool substitute, with functional improvement

Substitution

Tech acts as a direct tool substitute, with no functional change

Enhancement

Broxies





Meb Day





Open in My WebDAV



Open in PDFReader



Open in iFiles



Open in Instashare



Open in Scrapnote



Open in DocAS Lite - PDF Converter, Annotate PDF, Take Notes...Good Reader



Open in Edmodo



Open in iThoughtsHD



Open in Explain Every...

Choose App

Open in...



slidetolearn.ning.com